## **Official Bulletin #2**

**Skydive Chicago Presents** 



22 nFAI Formation Skydiving World Championships

&

11 #FAI Artistic Events World Championships

&

1 FAI Speed Skydiving World Championships

&

17 #FAI Canopy Formation World Championships

ጲ

34 #FAI Freefall Style and Accuracy Landing World Championships

&

8 \*FAI Junior Freefall Style and Accuracy Landing World Championships

September 10-21, 2016
Skydive Chicago, Ottawa, IL USA
www.WPC2016.com



#### **EVENTS**

#### Formation Skydiving (FS)

4-way

4-way Female

8-way

Vertical Formation Skydiving

#### **Artistic Events (AE)**

Freestyle Skydiving Freeflying

#### Speed Skydiving (SP)

Speed Male Speed Female Speed Male Junior Speed Female Junior

#### **Canopy Formation (CF)**

4-way Sequential

4-way Rotation

2-way Sequential

#### Freefall Style (ST)

Style Male Style Female Style Male Junior

Style Male Julior

Style Female Junior

#### **Accuracy Landing (AL)**

Accuracy Male

Accuracy Female

Accuracy Male Junior

Accuracy Female Junior

Team Accuracy Male

Team Accuracy Female

#### **AIMS OF THE EVENT**

To determine world champions in: FS, AE, CF, AL, ST and SP.

To determine Male and Female ST and AL Overall Champion, Junior Male and Female ST and AL Overall Champion, Overall ST and AL Champion Nation.

To establish new world records.

To determine points earned towards the INTERNATIONAL WORLD PARACHUTING RANKING LISTS.

To improve the judging methods and technology.

#### **DATE OF THE EVENT**

September 10<sup>th</sup>-21<sup>th</sup>, 2016

#### **LOCATION OF THE EVENT**

Skydive Chicago is located at Ottawa Airport, which is a private airport in the City of Ottawa and is approximately 130 km to the south west of downtown Chicago, Illinois. Skydive Chicago is located in approximately 90 hectares of private land. The main landing area consists of approximately 12 hectares of unobscured, flat, manicured grass. There is an additional landing area just to the north of the main landing area, approximately 1.6 hectares, where the swoop pond is located.

Skydive Chicago has been host to some of the largest events in the history of skydiving, such as: the 246-way World Record and 164-way Vertical World Record (among several other world record attempts); the 2002, 2007, 2010, 2013 and 2014 US Nationals; and the annual Summerfest.



The facilities for the competitors as well as the judges and organization officials include:

- Main hangar: 4,800 sq. meters; with judging rooms, VIP lounge, restaurant for public, packing areas, etc.
- Dining Tent
- Delegation Tents
- Full Service Rigging Loft
- Creeper Areas
- 4 actual Twin Otter fuselage mock-ups

Skydive Chicago will also be utilizing a secondary DZ located 12.6 miles from Skydive Chicago. Cushing Field will be the location for the Freefall Style and Canopy Formation events. This area will be a complete DZ with packing, food, and restroom facilities. Judging for these events will also take place at this location. Bus service will be available to this location daily. DZ layout maps for both locations are located in **Annex 1**.

#### **AIRCRAFT**

#### **Twin Otter:**

Formation Skydiving Artistic Events Speed Skydiving Canopy Formation Accuracy Landing

#### Caravan:

Freefall Style Accuracy Landing



Twin Otter Handle Configuration

Exit speed will be 85-90 knots. The twin otters and caravan all have a left side door with a camera step and two handles.

#### **OFFICIAL ENTRY DATE**

Registration: By August 1st, 2016 at the latest.

#### PROCEDURE FOR SUBMITTING ENTRIES

Registration for the 2016 World Championships will be online. Each delegation member must be individually registered and complete payment made to be considered registered. A single entity may enter the individual details for all or some of the delegation members. In this case, please note the total due and select the option to pay via wire transfer in the individual payment section. A single transfer may then be made of the total amount due for the delegation. Additionally, each delegation's NAC is asked to e-mail a list of all approved delegation members, including team names, to wpc2016@skydivechicago.com.

The information required of each individual for registration includes:

- Full Name
- FAI License Number
- Gender
- E-mail of Individual Registrant (This must be the individual's email and may not be, for example, a generic Federation email because a confirmation email will be sent to each individual once online registration has been completed. The confirmation email contains a link to complete the electronic waiver, which is mandatory and must come from each individual.)
- Phone Number (can be the NAC phone number, personal phone number not required)
- Address (can be the NAC address, personal address not required)
- Date of Birth
- Sweatshirt Size
- Role (i.e. Competitor, Head of Delegation, Team Manager, Coach, Medic, Media, Significant Other, or Other)

On the initial registration screen, upon clicking "Sign up Here!" a window will pop-up asking if you are a Competitor, Member of the Official Delegation, or a Person in Addition to the Official Delegation. Please choose the appropriate option, and note that if you are a Competitor you will need your FAI sporting license number.

View our <u>WPC 2016 Registration How-To</u> video for additional registration help. You can also contact us at <u>wpc2016@skydivechicago.com</u> with any additional questions.

#### Where and How to Pay the Registration Fee

- Payments can be made:
  - Online via credit card during the registration process. All major credit cards will be accepted, but subject to a \$25 booking fee per registrant.
  - O Via bank transfer. Please use this payment method if you wish to pay for more than one registrant at a time. Only after transfer has been received is registration considered to be complete. Any bank charges for wire transfers will be the responsibility of the sender. Skydive Chicago will invoice the sender if the bank charges for the wire transfer have not been covered by the sender, at a rate of \$15 USD for domestic wire transfers and \$50 USD for international wire transfers.
- The whole amount as per the section on Entry Fees must be paid to the organizer.
- Payments must be made in USD.
- In the event that the conditions above are not fully fulfilled by the entry deadline the remaining money must be paid in cash in USD on site prior to any jumps being performed.

#### Wire Transfer details

Please have the Head of Delegation contact Skydive Chicago directly to request wire transfer information. Skydive Chicago can be reached via email at <a href="https://www.wpc2016@skydivechicago.com">wpc2016@skydivechicago.com</a>.

#### **ENTRY FEES**

Event	Host Fee (\$USD) includes IPC Sanction Fee of 90€ converted to USD	Total (\$USD) includes \$25 credit card booking fee
Formation Skydiving (FS)	\$850	\$875
Vertical Formation Skydiving (VFS)	\$850	\$875
Artistic Events (AE)	\$800	\$825
Canopy Formation (CF)	\$800	\$825
Style & Accuracy	\$950	\$975
Accuracy Landing ONLY (AL)	\$850	\$875
Freefall Style ONLY (FR)	\$850	\$875
Speed Skydiving (SP)	\$825	\$850
Team Alternate	\$600	\$625
Member of Official Delegation	\$600	\$625

Competitors are responsible for their own lodging and travel.

#### **Registration Includes:**

- Competition Fees
- Sanction fees
- Competition Jumps
- Re-Jumps and Jump-offs
- Lunch on days of competition jumping (September 12-19)
- Opening Ceremony
- Awards and Closing Ceremony
- Banquet dinner
- Competitor gift bag including an event sweatshirt
- Transportation: Airport Shuttle (reservation per registrant is required) and local hotel to dropzone shuttle
- Medals
- Judging

#### **Additional Event Registration Fee:** \$150 USD, plus jumps

The total amount due for registration is calculated by taking the fee of the highest priced event and adding the additional event fee(s) and jumps. There is a single event fee for those competing in Style and Accuracy. Please make sure to select the correct event(s) during the registration process to avoid being charged incorrect registration fees.

#### Persons in Addition to the Official Delegation:

- Registration Fee: \$195 USD
- Includes:
  - o Lunch on days of competition jumping (September 12-19)
  - o Opening Ceremony
  - o Awards and Closing Ceremony
  - o Banquet dinner
  - o Competitor gift bag including an event sweatshirt

#### **Banquet Dinner Ticket Only: \$50 USD**

Tickets may be purchased until August 1<sup>st</sup>, 2016 through EventBrite: www.eventbrite.com.

#### **Pre-Event Training Jumps:**

Accuracy Landing: \$24 USD
ST, FS, FVS, AE, SP: \$26 USD
Canopy Formation: \$25 USD

#### **NUMBER OF TEAMS ALLOWED IN EACH EVENT**

The minimum number of NACs needed per event to take place is regulated by Sporting code section 5, paragraph 4.10.

The maximum number of competitors/teams per event/discipline is regulated in the Competition Rules of each discipline.

#### **JUDGING EQUIPMENT**

FS, AE, CF: Omiskore! HD www.omniskore.com

Style Camera: Scoring system in accordance with IPC Rules

Accuracy Pad: Scoring system in accordance with IPC Rules

Speed Measuring Devices (SMD): Scoring system in accordance with IPC Rules

#### **SCHEDULE OF EVENTS**

Schedule subject to change upon meet director's discretion.

September 9<sup>th</sup> (Friday) Arrival of Judges

September 10<sup>th</sup> (Saturday) Arrival Day, Registration, Practice Jumping at main and satellite DZ

September 11<sup>th</sup> (Sunday) Practice Jumping at main and satellite DZ

Practice jumping ends at 12:00pm

Draw: 12:00pm

Transportation to Opening Ceremony starts at 2:00pm

Opening Ceremony: 4:00pm-6:00pm

September 12<sup>th</sup>-19<sup>th</sup> (Mon-Mon) Competition Days – All Events: jumping from 6:30am to sunset

Awards Ceremonies: Held upon the conclusion of each event.

September 20<sup>th</sup> (Tuesday) Closing Ceremony

Drinks and Appetizers: 4:00pm-5:00pm

Dinner: 5:00pm-6:00pm Thank You: 6:30pm-7:00pm Awards: 7:00pm-9:00pm

Band/Fireworks: 9:00pm-12:00am

September 21<sup>st</sup> (Wednesday) Departure Day

#### **JUDGES CONFERENCE**

Judges Conference will take place on Saturday, September 10, from 10am until completed.

#### **JUDGES TRAINING COURSE**

Judges Training Course will not be held at this event.

#### **EVENT ORGANIZER**

Skydive Chicago in conjunction with the United States Parachuting Association (USPA).

USPA 5401 Southpoint Centre Blvd. Fredericksburg, VA 22407 540-604-9740 uspa@uspa.org

Skydive Chicago 3215 E 1969<sup>th</sup> Rd Unit 1 Ottawa, IL 61350 815-433-0000 office 815-433-6806 FAX WPC2016@skydivechicago.com

#### **ORGANIZATION OFFICIALS**

Meet Director Bill Wenger

Deputy Meet Director TBA

Assistant to the Meet Director Lee Schlichtemeier FAI Controller Gillian Rayner Chief Judge FS Karla Cole

Chief Judge AE

Chief Judge SP

Chief Judge CF

Chief Judge ST & AL

Jury President

Jury Members

Chief Judge ST & Bernard Nicolas

Günter Berendt

Doris Merz

Barbara Davies

Johannes Gritsch

Assistant to the Chief Judges Marylou Laughlin

#### **VISA REQUIREMENTS**

Visitors to the United States may be required to obtain a DS-160 visitor visa (B-2 visa) to attend this sporting event. Visitors can apply online to the US State Department using form DS-160 at <a href="https://ceac.state.gov/GenNIV/Default.aspx">https://ceac.state.gov/GenNIV/Default.aspx</a>. The nonimmigrant visa application fee for the athlete category at the time of this printing is \$190 USD, and is not covered by the registration fees.

#### **REQUESTING INVITATION LETTERS**

In the event that an invitation letter is required to obtain the appropriate entry visa, Skydive Chicago asks that the Head of Delegation submit an email request to <a href="wpc2016@skydivechicago.com">wpc2016@skydivechicago.com</a>. The request should include full names of those requiring the invitation letter and any additional information necessary to obtain the visa. If the invitation letter must be issued by the USPA, please also indicate this in the email request.

#### **NATIONAL ANTHEM AND FLAG**

The FAI sporting code requires that each delegation must bring its own national flag and its national anthem in a MP3 format to be used in ceremonies. The recommended flag size is 100cm x 150cm.

#### **MEDICAL COVERAGE**

A First aid and CPR trained person will be at the competition site for the duration of the event. Local and county emergency services are available via 911 emergency phone calls, with a typical response time of about 7-10 minutes. Travel time to the local hospital is 10 minutes. Trauma center hospitals are located nearby in Aurora (63 km) and Peoria (138 km), accessible via 25-minute helicopter ride. Life flight Helicopter response time is 15 minutes.

#### **INSURANCE**

All competitors must have full third party liability insurance valid in the US and also have insurance to cover medical expenses in the case of injury and repatriation. In case of any problems please contact the organizers. Personal items and equipment are the participants' responsibility. Third Party Insurance may be obtained through <a href="https://www.USPA.org">www.USPA.org</a>.

#### **LICENSE REQUIREMENTS**

A valid FAI sporting License for 2016 is required, and each competitor must be listed in the FAI Sporting License Database. It is recommended that the License be obtained a minimum of 3 months prior to the start of the competition to enable verification.

#### **SAFETY INFORMATION**

The following link is a drop zone briefing video for Skydive Chicago: <u>youtube.com/watch?v=Qp0AE99MeYc</u>. We recommend watching this video prior to arrival to acquaint yourself with the drop zone. This video will also be available to watch upon arrival to Skydive Chicago.

Safety takes first priority at Skydive Chicago. With safety in mind, Skydive Chicago has developed a set of DZ rules for all jumpers to follow. The DZ rules are included in **Annex 2**.

Use of a helmet is not required, but it is strongly recommended.

#### **GEAR REQUIREMENTS**

To avoid complication and confusion, all reserve parachute systems will be subjected to a 180 reserve repack cycle. Therefore, each rig to be jumped during competition must be re-packed and inspected on March 17, 2016 or any date thereafter. For any TSO gear packed by a non-FAA certified parachute rigger a rigger verification form must be completed. You may find this form in **Annex 3**. The form must be completed and presented upon onsite registration for each rig. There are NO exceptions to this. Parachutes must be fully opened by 600m (2000ft) AGL.

#### **AAD REQUIREMENTS**

Use of an AAD is not required, but strongly recommended.

Per FAR Sec. 105.43 Use of single-harness, dual-parachute system:

- "(c) If installed, the automatic activation device must be maintained in accordance with manufacturer instructions for the automatic activation device."
- \*AAD must be indicated on reserve data card with serial number and date of manufacture (DOM).
- \*AAD service must be logged on reserve data card, or be able to check service due dates on the AAD itself (available on Cypres II and Vigil).

#### **AAD Service Requirements:**

#### Cypres (original)

• Last units were obsolete Aug/Sept 2015)

#### Cypres II

- Batteries changed & service every 4 years, +/- 6 months
- 12 years from DOM life limit, +/- 6 months

#### Vigil I

- "Batteries must absolutely be replaced after 10 years of use" (per vigil manual) or after 2,000 jumps, whichever comes first
- 20 years from DOM life limit

#### Vigil II

- "Batteries must absolutely be replaced after 10 years of use" (per vigil manual) or after 2,000 jumps, whichever comes first
- 20 years from DOM life limit

#### Vigil 2+

- Batteries changed every 10 years by Vigil America
- 20 years from DOM life limit

#### **Argus**

- CAN ONLY BE INSTALLED IN MIRAGE, DOLPHIN, WINGS, RACER
- Batteries changed every repack (180 days for US repacks, 360 days for foreign repacks)
- Service every 4 years, +/- 3 months

#### Mars

- 16 years from DOM life limit
- User responsible for yearly check

#### FOOD SCHEDULE

#### **Pricing:**

The following prices are for meals at the Food Tents at Skydive Chicago and Cushing Field. Accepted payment methods: Visa, MasterCard, Discover or cash (USD only). Personal checks and foreign currency will not be accepted at the food tents, Eat Up! café or the Tiki Hut.

Breakfast: \$13 USD, includes drink

Lunch: \$16 USD, includes drink

**Dinner:** \$15 USD, Drink not included

#### Brunch (September 20th ONLY): \$16 USD, includes drink

Lunch on competition days, September 12<sup>th</sup>-19<sup>th</sup>, and the Banquet Dinner, September 20<sup>th</sup>, is included with registration for Competitors, Members of the Official Delegation and Persons in Addition to the Official Delegation. The included lunches will be served at the Food Tents at Skydive Chicago and Cushing Field. Registration credentials for each person must be presented at the food tent to receive the included lunches.

#### Food Tent @ Skydive Chicago:

#### September 10<sup>th</sup> - 11<sup>th</sup>:

BREAKFAST: 8:00 AM to 10:00 AM
LUNCH: 11:00 AM to 2:00 PM
DINNER: 6:30 PM to 9:00 PM

#### September 12th - 19th:

BREAKFAST: 6:00 AM to 10:00 AM
 LUNCH: 11:00 AM to 2:00 PM
 DINNER: 6:30 PM to 9:00 PM

#### September 20<sup>th</sup>:

• Brunch: 9:00 am to 110:00 am

#### Food Tent @ Cushing Field:

#### September 10<sup>th</sup>:

BREAKFAST: 8:00 am to 10:00 am
 LUNCH: 11:00 am to 2:00 pm
 DINNER: 6:30 pm to 9:00 pm

#### September 11<sup>th</sup>:

• Breakfast/Lunch: 8:00 am to 12:00 pm

#### September 12th - 19th:

BREAKFAST: 6:00 AM to 10:00 AM
 LUNCH: 11:00 AM to 2:00 PM
 DINNER: 6:30 PM to 9:00 PM

#### **Banquet Dinner:**

• <u>DATE:</u> September 20<sup>th</sup>

• <u>Time</u>: 5:00 pm

• <u>LOCATION:</u> Food Tent @ Skydive Chicago

#### Officials/Judges Meals:

All meals provided September  $10^{th} - 20^{th}$ , must present credentials for meals.

#### Location:

• September 10<sup>th</sup> & 11<sup>th</sup>: Food Tent @ Skydive Chicago

• September 12<sup>th</sup> – 19<sup>th</sup>: Food Tents @ Skydive Chicago and Cushing Field

September 20<sup>th</sup>: Brunch at the Food Tent @ Skydive Chicago

Breakfast: 6:30 AM

**Lunch:** 12:00 PM **Dinner:** 6:30 PM

#### Eat Up! Café:

- OPEN DAILY: Normal business hours through September 11<sup>th</sup> and after September 20<sup>th</sup>
- HOURS (SEPTEMBER  $10^{TH} 19^{TH}$ ): 10:00 AM to 6:30 PM

#### Tiki Hut Bar:

• DATES OPEN: September 9<sup>th</sup> – 19<sup>th</sup>, 6:30 PM to midnight

#### WIND TUNNEL PRE-EVENT TRAINING

IFLY Chicago operates 2 wind tunnels in the Chicago area:

• IFLY Rosemont is located 1 hour and 20 minutes from Skydive Chicago. The tunnel is located next to O'Hare Airport.

o Phone: 779-456-4359

o <a href="https://www.iflyworld.com/chicago-rosemont/">https://www.iflyworld.com/chicago-rosemont/</a>

• IFLY Naperville is located 1 hour from Skydive Chicago.

o Phone: 779-456-4359

o <a href="https://www.iflyworld.com/chicago-naperville/">https://www.iflyworld.com/chicago-naperville/</a>

Upon completion of the draw on September 11<sup>th</sup> no registered participant may fly in any wind tunnel.

IFLY Chicago is offering \$750 hours to competitors. You must call IFly Chicago directly and use the code COMPETE16 to qualify for the discount.

#### **EXPECTED WEATHER CONDITIONS**

#### **Average September Weather Conditions**

Averages taken from 2013-2015 weather data

Average High Temperature: 25°C Average Low Temperature: 13°C

Wind Speed: 6 knots, Wind Gusts: 17 knots

Sunrise: 6:35 CDT, Sunset: 19:05 CDT (Central Daylight Time = UTC – 5:00)

#### HOTEL/MOTEL ACCOMMODATIONS

#### Within 7km of the DZ (in Ottawa) - Included in Local Loop Shuttle

Holiday Inn Express - Ottawa	+1-815-433-0029	www.ihg.com/holidayinnexpress
Quality Inn Ottawa	+1-815-433-9600	www.choicehotels.com/Illinois
Super 8 Ottawa Starved Rock	+1-815-434-2888	www.super8.com/hotels/Illinois
Hampton Inn Ottawa	+1-815-434-6040	www.hamptoninnstarvedrock.com
Fairfield Inn & Suites Ottawa Starved Rock	+1-815-431-8955	www.mariott.com/hotels
Heritage Harbor Ottawa	+1-815-433-5000	www.heritageharborottawa.com

#### Older, Less Expensive Motels within 7-10km - Included in Local Loop Shuttle

Surrey Motel	+1-815-434-1263	www.surreymotel.com
Sands Motel	+1-815-434-6440	www.sandsmotelottawa.com

#### Within 25km of the DZ (LaSalle-Peru, Utica, Streator, Morris)

Fox River Bed & Breakfast	+1-815-431-9257	www.foxriverbnb.com
Fox River Resort	+1 815 496 2369	corporate.orangelake.com/ourResorts_frr.php
Hampton Inn & Suites Peru	+1-815-220-8400	www.hamptoninn3.hilton.com
Holiday Inn Express & Suites Peru	+1-815-224-2500	www.holidayinnexpressperu.com
Quality Inn Peru	+1-815-223-8585	www.choicehotels.com/Illinois
Super 8 Peru	+1-815-223-1848	www.super8.com/hotels/Illinois
Fairfield Inn & Suites Peru	+1-815-223-7458	www.mariott.com/hotels
The Daniels Motel	+1-815-223-3829	www.danielsmotel.com
Econo Lodge – Princeton, IL	+1-815-224-2500	www.choicehotels.com/Illinois
LaQuinta Inn Peru Starved Rock State Park	+1-815-224-9000	www.laquintaperu.com
The Willows Hotel	+1-815-667-3400	www.thewillowshotel.net

Days Inn Oglesby/Starved Rock	+1-815-883-9600	daysinn.com/hotels/Illinois/ogles by
Starved Rock Lodge	+1-815-667-4211	www.starvedrocklodge.com
Grizzly Jack's Resort	+1-866-399-3866	www.grizzlyjacksresort.com
Brightwood Inn	+1-815-667-4600	www.brightwoodinn.com
Best Western Oglesby Inn	+1-815-883-3535	book.bestwestern.com
Holiday Inn Express & Suites Morris	+1-815-941-8700	www.ihg.com/holidayinnexpress
Super 8 Morris	+1-815-942-3200	super8.com/hotels/Illinois/morris
Quality Inn Morris	+1-815-942-6600	choicehotels.com/Illinois/morris
Comfort Inn Morris	+1-815-942-1433	choicehotels.com/Illinois/morris
Days Inn & Suites of Morris	+1-815-942-9000	daysinn.com/hotels/Illinois/morris
AmericInn & Suites	+1-815-672-0080	www.americinn.com/hotels/il/streator
Relax Inn	+1-815-672-3168	www.relaxinnstreator.com

#### **House Rentals**

www.AirBnB.com
www.vrbo.com
https://lasalle.craigslist.org/search/hhh

#### **TRANSPORTATION OPTIONS**

#### **Provided Shuttle**

- From Airport to DZ on arrival day (Saturday, September 10<sup>th</sup>)
  - o Departs from O'Hare @ 10am, 5pm, 10pm
  - O Each registrant must make a reservation through registration confirmation e-mail
- Local Loop from 'local hotels' to DZ
  - o Runs every 2 hours
  - o Includes the following hotels:
    - Hampton Inn Ottawa
    - Holiday Inn Express Ottawa
    - Fairfield Inn & Suites Ottawa Starved Rock
    - Super 8 Ottawa Starved Rock
    - Quality Inn Ottawa
    - Surrey Motel
    - Sands Motel
    - Heritage Harbor Ottawa
- DZ to Airport on departure day (Wednesday, September 21<sup>st</sup>)
  - O Departs to O'Hare @ 10am, 5pm, 10pm
  - o Each registrant must make a reservation through their registration confirmation email

#### **International Airport Transportation Options**

O'Hare International (KORD):

www.flychicago.com/OHare/EN/GettingToFrom/Pages/default.aspx

Midway International (KMDW):

www.flychicago.com/midway/EN/GettingToFrom/Pages/default.aspx

#### **Hired Shuttles**

IV Airport Shuttle	+1-815-830-3389	www.ivairportshuttle.com
ACT II Transportation	+1-309-799-8891	www.actiitransportation.com
Arts Shuttle	+1-815-223-1769	www.artsairportshuttle.com
Starved Rock Shuttle	+1-815-488-4500	www.starvedrockshuttle.com
Go Airport Shuttle	+1-888-284-3826	www.airportexpress.com

#### **Local Taxi Companies**

City Cab +1-815-830-3389 G & R Cab +1-815-433-1233 Marseilles Taxi +1-815-200-4044

#### **Non-Local Taxi Companies**

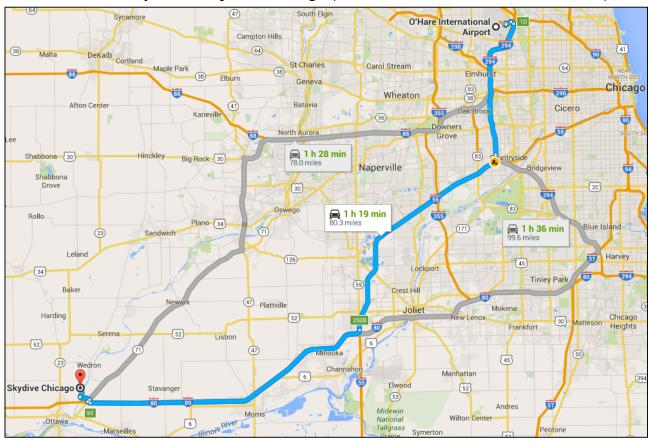
Yellow Cab +1-312-520-3096 <u>www.yellowcabchicago.com</u> American Taxi +1-847-673-1000 <u>www.americantaxi.com</u>

#### Uber

www.uber.com

#### **DIRECTIONS**

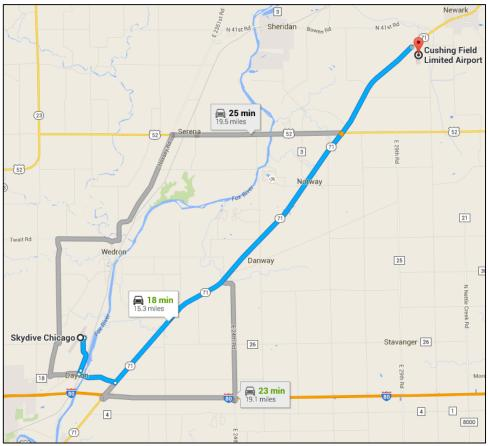
O'Hare International Airport → Skydive Chicago (3215 East 1969<sup>th</sup> Road, Ottawa, IL 61350)



- Get on I-190 E 2 min (0.8 mi)
- Head southwest on I-190 W 141 ft
- Take the exit toward Bessie Coleman Dr 0.4 mi
- Use the right 2 lanes to turn right onto Bessie Coleman Dr 0.2 mi
- Use the right lane to take the Interstate 190 ramp to Interstate 90/Interstate 294/Chicago 0.2 mi
- Follow I-294 S, I-55 S and I-80 W to IL-71 E in Rutland Township. Take exit 93 from I-80 W 1 h 12 min (76.9 mi)
- Merge onto I-190 E 0.7 mi
- Take exit 1D toward I-294 S/Indiana/S Tollway 0.4 mi
- Merge onto I-294 S Partial toll road 15.8 mi
- Use the right 2 lanes to merge onto I-55 S/Stevenson Expy Continue to follow I-55 S Partial toll road 27.1 mi
- Take exit 250B to merge onto I-80 W toward lowa 32.7 mi

- Take exit 93 for IL-71 toward Ottawa/Oswego 0.3 mi
- Take Dayton Rd to E 1969th Rd in Dayton Township 5 min (2.6 mi)
- Turn right onto IL-71 E (signs for Oswego) 0.3 mi
- Turn left onto N 3103rd Rd/Dayton Rd Continue to follow Dayton Rd 0.1 mi
- Turn right onto E 1961st Rd 0.1 mi
- Continue onto E 1969th Rd 1.0 mi

#### Skydive Chicago → Cushing Field (4075 Illinois 71, Sheridan, IL 60551)



- Head south on E 1969th Rd toward N 3209th Rd 1.0 mi
- Continue onto E 1961st Rd 0.1 mi
- Turn left onto N 31st Rd/Dayton Rd Continue to follow Dayton Rd 1.1 mi
- Turn left onto IL-71 E 13.0 mi

#### **CONTACT INFORMATION**

- Skydive Chicago
- Phone: +1 815 433 0000
- Email: wpc2016@skydivechicago.com
- Web: wpc2016.com
- The Drop Shop (Rigging loft and gear store, located on-site at Skydive Chicago)
- Phone: +1 815 510 6595
- Email: store@skydivechicago.com
- Weight Belts: The Drop Shop will be taking orders for weight belts. Please contact The Drop Shop if you wish to purchase a weight belt for your use upon arrival.

### LIST OF PREREGISTERED NACS, TEAMS

	Country	Events
		AE - Freefly
	Austria	AL - Male Junior
		FS - 4-way
		SP - Male
***	Belarus	ST & AL - Male
	Brazil	FS - 8-way
*	Canada	AL - Female
	Czech Republic	ST & AL - Male
	Finland	CF - 2-way Seq.
	France	AE - Freefly CF - 2-way Seq. CF - 4-way Seq.
坎	Israel	AE - Freestyle

	Country	Events
		AL - Male
	Netherlands	FS - 4-way
		CF - 2-way Seq.
	Poland	ST & AL
		FS - 4-way Female
		FS - 4-way
	Russia	FS - 4-way Female
Ф		ST & AL - Female
	Serbia	ST & AL - Male
#	Slovakia	AL - Male Junior
		AE - Freefly
		AE - Freestyle
	United	CF - 2-way Seq.
		FS - 8-way
	Kingdom	SP - Male
		SP - Male Junior
		VFS
100000		FS - 4-way
	United States	FS - 4-way Female
	of America	FS - 8-way
		VFS

# Annex 1DZ Layout Maps

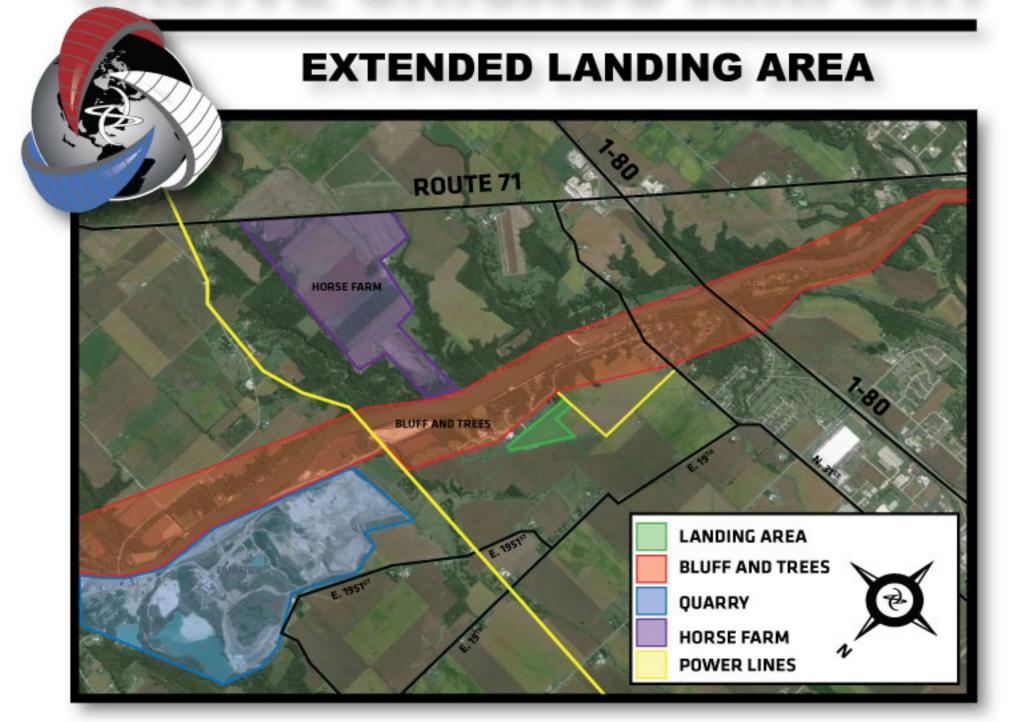
## SKDIVE CHICAGO DZ MAP



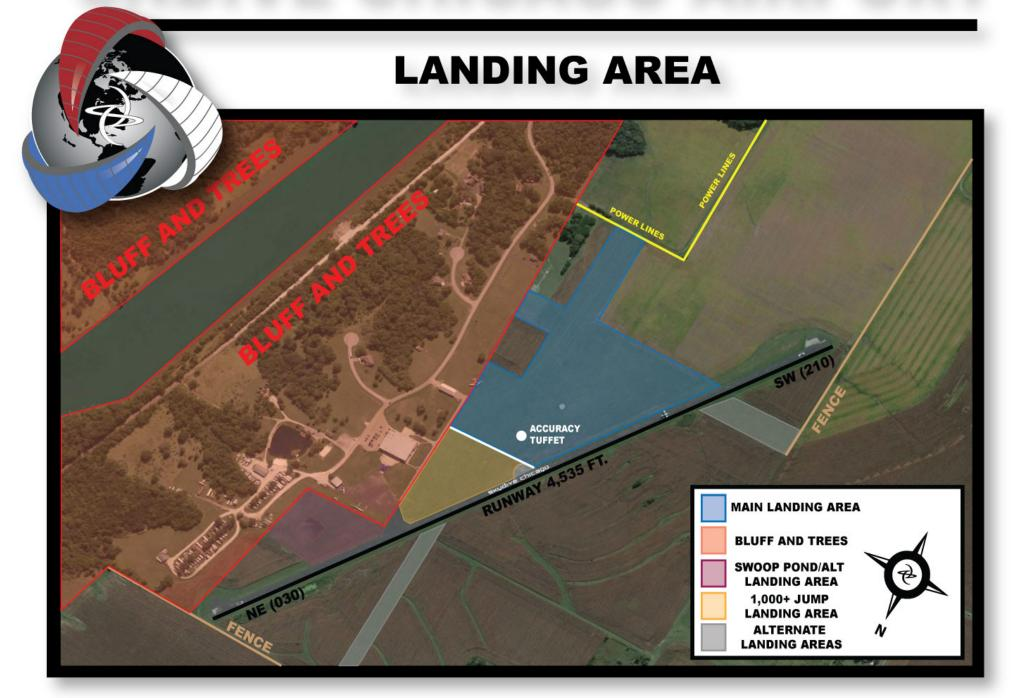


- R REGISTRATION
- **J** JUDGING
- MANIFEST
- P PARKING
- F/A FOOD/AWARDS
- LOADING AREA
- PDV PD DELEGATION VILLAGE
- VIP HOSPITALITY SUITE

## SKDIVE CHICAGO AIRPORT



## SKDIVE CHICAGO AIRPORT



## **CUSHING FIELD AIRPORT**

LANDING AREA AND DZ MAP



# Annex 2DZ Rules

## sdc aircraft & airport policies

- Jumpers must be fully geared up and in the loading area by the 5-minute call.
- LOADING THE AIRCRAFT -
  - Load the plane from front to back
  - OTTER:
    - 10 people on each side of the plane. The last two face forward, with rig on the bulk head.
    - Full Load
      - 1 person in the right seat
      - 2 people in the hole
    - Maximum Capacity: 23 people
  - o CARAVANS:
    - No one is allowed on the tail section at any time
    - Full Load:
      - 1 person in co-pilot seat, only if turned around
    - Maximum Capacity:
      - 220EA 15 people
      - 40EA 13 people
- Each jumper must wear their own seatbelt (NO SHARING).
  - Seatbelts MUST be worn under 1,000 feet
- · Door must remain closed until:
  - o 2,000 feet when tandems are on board
  - 1,000 feet if the load is only sport jumpers
- If the door is open, it must be opened all the way

## sdc aircraft & airport policies

- LIGHT INDICATIONS -
  - RED Light: Open Door, Do Not Jump
  - GREEN Light: Jump (always check your spot prior to exiting)
- EXIT SEPARATION -
  - The exit separation should be communicated by the pilot or you can ask another jumper who has already jumped that day.
  - Exit separation is the time from exit to exit. Please be considerate of the other jumpers. The time to climb out and give count should be taken into consideration.
- SPOTTING -
  - All Skydive Chicago aircraft are equipped with GPS.
     Spots are determined by the pilots and ground staff.
  - If you think that the spot should be adjusted, please speak with manifest or an instructor who will relay the information to the pilot. DO NOT talk to the pilot regarding the spot.
  - The forecast and winds aloft are posted daily.



EXIT ORDER IS FIRST DETERMINED BY DEPLOYMENT ALTITUDE, AND THEN THE FOLLOWING ORDER WITHIN EACH DEPLOYMENT ALTITUDE RANGE:

#### **4,000 FT OR BELOW**

1. Moving Group 1: tracking, angle

2. Belly Groups: largest to smallest

3. Freefly Groups: largest to smallest

#### **4,500 FT OR ABOVE**

1. **Solos:** belly to freefly

2. **Students:** AFP, coach, currency jumps

3. Tandems: high to low wingloading

4. High Deployments: must obtain permission

5. Moving Group 2: tracking, angle

6. Wingsuit Groups: largest to smallest

## Landing areas & procedures

#### **LANDING PATTERN**

- Always use a left hand pattern, as long as altitude permits.
- Landing direction should be into the wind, unless otherwise set by staff.
- Landing safely should be your first priority.

#### **SEPARATED LANDING AREA**

- Landing areas are separated by a line, which runs east from the wind sock until the taxi way.
- MAIN LANDING AREA
  - If you have under 1,000 jumps you must land south of the line.
  - Try to avoid flying over the 1,000+ Jump Area while in your landing pattern.
- 1,000+ Jumps and Tandem Landing Area
  - o If you have under 1,000 jumps you should not land here.
  - o This area is very turbulent on east wind days.
  - High performance turns are allowed here. Low man has right away. PLEASE BE VIGILANT! SWOOPING IS A PRIVLEGE, NOT A RIGHT.
  - Keep your eyes open. Please use extra caution while landing in this area.

#### SWOOP POND

- Used as an alternate landing area or high performance.
- Must have special permission to swoop the pond.
- Do not walk across the tarmac when returning to the hangar. You must walk around the tarmac and along the road.

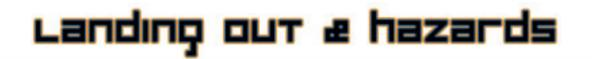
## Landing areas & procedures

#### **CROSSING THE RUNWAY**

- Skydive Chicago is a privately owned airport. Non-skydiving traffic is rare and visiting pilots should know that skydiving is in progress. But ALWAYS use caution when crossing the runway.
- Try to avoid crossing the runway under 1,000 feet. On north and west landing days this is quite difficult. Be vigilant of traffic if you are crossing under 1,000 feet.
- At the ends of the runway, please do not cross under 1,000 feet.
- If crossing the runway on foot, please look both ways and towards the horizon. If an aircraft is approaching you should stay back at least 20 feet from the runway; contain your canopy and take a knee so the pilot knows that you see the plane.

#### **LIGHT AND VARIABLE WINDS**

- A landing direction will be set by staff. There are multiple loads in the air and the landing direction should be the same for everyone.
- Do not chase the windsock, a downwind or crosswind landing is far better than a canopy collision.



Skydive Chicago's landing area is one of the largest, well-maintain landing areas in the world. The landing area is also surrounded by fields and many places to land out. Landing out should not happen, but as anything is possible here are a few hazards to be aware of:

#### **FOX RIVER**

- Located EAST of the dropzone.
- All banks surrounding the Fox River are NOT ideal for landing. They are uneven and forested, resulting in high turbulence.
- You should decide as early as possible (2,000 feet or higher) if you will not be able to land on this side of the river, AND find an alternate landing area.
- If you must land east of the Fox River, safely fly yourself east towards HWY 71. Give yourself enough altitude to locate an open field for landing, and turn into the wind. There are no roads or boats to pick you up between the Fox River and HWY 71, you will need to walk to HWY 71 for us to pick you up.

#### **HORSE FARM**

- Please avoid landing here, if you can do so safely.
- Avoid the horses, if you can do so safely
- If you must land at the Horse Farm, upon landing **STAY PUT! DO NOT MOVE AROUND!** We will come to pick you up. Startling the horses may result in the horse injuring themselves.
- These horses are **VERY EXPENSIVE!** Failure to follow the rules will result in a \$350 fine, and you will be held financially responsible for any injuries to the horses and/or damage to the property.

#### **CORN/SOY BEAN FIELDS**

- If you land in a corn/soy bean field be careful not to damage any plants. Follow the rows to the end of the field to exit.
- These fields are our neighbor's livelihoods, please be as careful as possible. If any significant damage occurs, please inform manifest so we can compensate the field owner appropriately.

#### **Q**UARRY

- The quarry is located directly north of the dropzone. It is a large tan/grey spot.
- DO NOT land here!

#### **HIGH VOLTAGE POWER LINES**

- These power lines are located to the north of the dropzone and run East/West.
- The height of the power lines is about 70 feet, and they carry high voltages.

## cushing field rules

#### **CANOPY TRAFFIC**

- Main Landing Area
  - Located to the east of the primary runway
  - o Runs north-south, parallel to the primary runway
- ALTERNATE LANDING AREA
  - Located to the south of the main landing area
  - Runs east-west, perpendicular to the primary runway
- LANDING PATTERN
  - Left hand pattern
- Do not cross the runway under 1,000 ft

#### **LANDING OUT**

- Please be respectful of farmers and their property
- Walk within the rows of the crop. Do not do any excessive damage
- If you need a ride back from landing out, please call Cushing Manifest at +1-815-883-4133
- If there is an emergency where medical treatment is needed, please call 911

#### **E**OUIPMENT

- All gear must be checked in and tagged by Skydive Chicago
- Helmets and AADs are not required, but highly recommended
- Carrying a cell phone with the drop zone contact phone numbers saved, is highly recommended

# Annex 3-

Rigger Verification Form



### **Rigger Verification Form**

In accordance with the United States FAR 105.3, 105.43, and 105.49, all parachute reserve systems with TSO'd gear must be packed within 180 days by a "certified parachute rigger." For the World Parachuting Championships FAI – Mondial 2016, every parachute reserve system in use must be re-packed and inspected on March 17<sup>th</sup>, 2016 or any day thereafter. This document is required for every parachute system being used at Skydive Chicago, and must be completed by the "certified parachute rigger" who performed the most recent re-pack and inspection of the reserve parachute system. In the event that this document is not provided for a parachute system, that parachute system will not be allowed to be jumped at Skydive Chicago, or its annexed sites until it has been repacked and inspected by a Certified FAA Rigger. If your parachute system has been packed by and FAA rigger there is no need to fill this form.

Ι,	(Name of "certified parachute rigger"), am certified
to pack reserve parachutes in	(Country of Jumper's Origin). I
have packed and inspected the rese	rve parachute in the parachute system that matches
the following description:	
Owner of Parachute System:	
Container Serial Number:	
Reserve Re-pack Date:	
Printed Name:	
Signature:	Date:
Identification number or seal (if appl	licable):

Ι